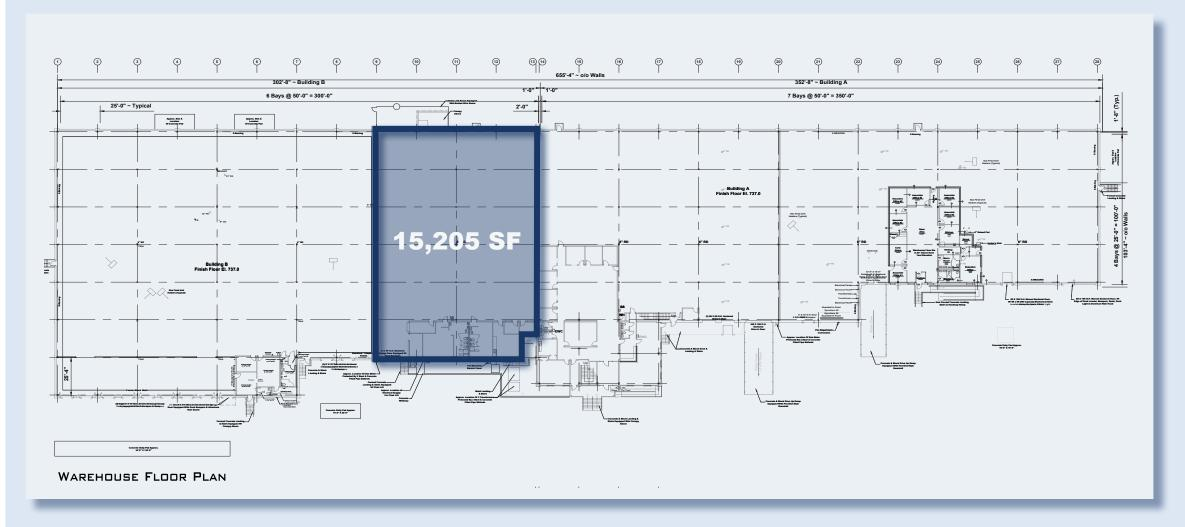


## **PROPERTY HIGHLIGHTS**

Located on the scenic Allegheny River with immediate access to Route 28 leading to Route 8, I-279, I-579 and I-376. Within walking distance of Butler Street which features numerous newly constructed residential developments, restaurants, shops, bars and less than a 15 minute drive to Downtown Pittsburgh.



(P) Ample paved parking / truck court area 50' x 25' column spacing



Fully sprinklered

Dock height

Drive-in capability




Gas fired warehouse heaters

24' + clear ceiling height



480 / 277 volt, 3-phase, 4-wire



## **LOCATION HIGHLIGHTS**

- Located in the heart of Pittsburgh's vibrant and trending Lawrenceville neighborhood
- Suitable for distribution, flex, technology and light manufacturing applications
- Located along the Allegheny River with immediate access to Route 28 leading to Route 8, I-279, I-579 and I-376

LAWRENCEVILLE COMMERCE PARK



Mi Empanada


Mix Candle Co.

BAR

BOTANICO



BUTH



## **DEMOGRAPHICS**



Households: 199,728



Population: 427,730



Household Income: \$101,228



Total Businesses: 20,620

